Agilent TwisTorr 74 FS Data Sheet

Features

unique bearing and dry lubrication eliminate oil and maintenance permit operation of the pump in any orientation

Compression Ratio

drag stages create high compression ratios for light gases deliver high throughput and high tolerance of foreline pressure



Design

compact rotor design that is energy-efficient and maintains a low operating temperature.

The new generation Turbo Pump with Agilent Floating Suspension

The Agilent TwisTorr 74 FS turbomolecular high-vacuum pump combines TwisTorr drag stage technology and Agilent Floating Suspension to provide high performance, reliability, and economy in such applications as academia and research, and others that require pumps for long-term operation.

** Available with onboard or rack controllers.



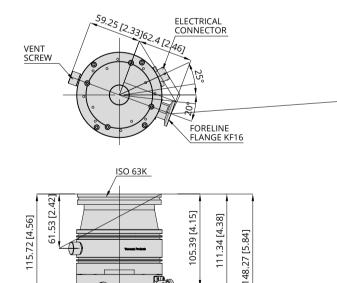
Agilent TwisTorr 74 FS

Technical Specifications

Technical Specifications					
Pumping speed	KF40	CFF 2.75"	ISO 63	CFF 4.5"	
N ₂ He H ₂ Ar	44 L/s 33 L/s 28 L/s 40 L/s	50 L/s 40 L/s 31 L/s 51 L/s	60 L/s 54 L/s 42 L/s 59 L/s	60 L/s 54 L/s 42 L/s 59 L/s	
Max Gas Throughput (*)	Air Cooling (35°C ambient temperature)		Water Cooling (25°C water temp. / 35°C ambient temp.)		
N ₂	130 SCCM		130 SCCM		
Ar	80 SCCM		80 SCCM		
(*) Backing pump 5 m³/h					
Compression ratio and foreline tolerance (**)					
N ₂ He H ₂ Ar	1.0 x 10° 2.0 x 10 ⁵ 1.0 x 10 ⁴ > 1.0 x 10°		>12 mbar >10 mbar >4 mbar >14 mbar		
(**) Foreline Tolerance defined as the pressure at which the turbopump still produces a compression of 100, estimated in water cooling mode					
Base pressure with recomm. forepump	< 5 x 10 ¹⁰ mbar (< 3.75 x 10 ¹⁰ Torr)				
Inlet flange	KF 40, ISO 63, CFF 4.5", CFF 2.75"				
Foreline flange	KF16 NW				
Rotational speed	70000 rpm (1167 Hz driving frequency)				
Start-up time	< 2 minutes				

	Technical Specification	5			
Recommended	Agilent DS 40M / DS 102 Rotary Vane Pumps				
forepump	Agilent IDP-3/IDP-7 Dry Scroll Pumps				
Operating position	Any				
Oper. ambient temp.	+5 °C to +35 °C				
Rel. humidity of air	0 - 90 % (not condensing)				
Bakeout temperature	max 80 °C for ISO (120 °C for CFF)				
bakeout temperature	at inlet flange				
Lubricant	Permanent lubrication				
Cooling requirements					
Air cooling	Forced air				
Air cooling	Air flow temperature +5° C to +35 °C				
Water cooling	Water temperature from +15°C to +25°C				
water cooling	Water flow min. 65 L/h				
Noise Pressure level	10 (1)(1)				
(at 1 mt at full speed)	40 dB(A)				
Storage temp.	-40 °C to +70 °C				
Max altitude	3000 m				
	ISO 63	2.05 (4.50)			
Weight kg (lbe)	CFF 4.5"	3.50 (7.70)			
Weight kg (lbs)	CFF 2.75"	3.34 (7.35)			
	KF 40	2.37 (5.22)			
Conformity to norms					
	CE, C-CSA-US, RoHS				
	compliant as per 2011/65/U	E			

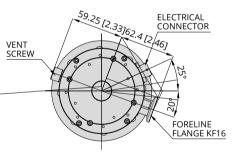
Outline Drawing

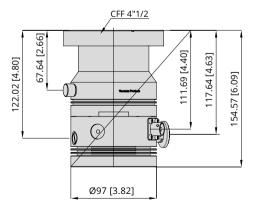


Ð

 (\circ)

Ø97 [3.82]





Dimensions: millimeters [inches]

3D Drawings available for download on Agilent.com



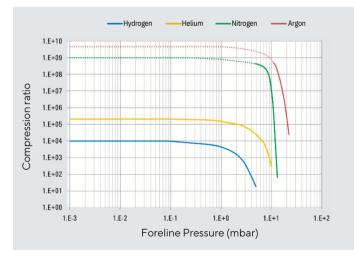
Data Sheet

Agilent TwisTorr 74 FS

Ordering Information

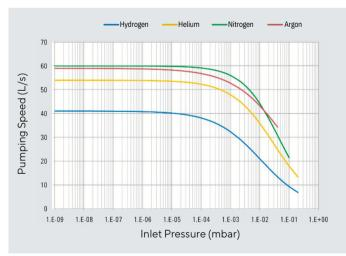
Pumps	Part Numbers
TwisTorr 74 FS ISO 63	X3502-64170
TwisTorr 74 FS KF 40	X3502-64171
TwisTorr 74 FS CFF 4.5"	X3502-64172
TwisTorr 74 FS CFF 2.75"	X3502-64173
Controllers	
TwisTorr 74 FS AG rack controller RS232/485	X3508-64301
TwisTorr 74 FS AG rack controller Profibus	X3508-64022
TwisTorr 74 FS onboard controller 110/220V	X3509-64030
TwisTorr 74 FS onboard controller 24V	X3509-64021
TwisTorr 74 FS PCB controller	X3510-64050
Cables	
Mains cable NEMA plug 3 m long	9699958
Mains cable EU plug 3 m long	9699957
Serial cable and A-PLUS software	9699883
PCB cable	9699869
Pump extension cables	9699942 (3 m) 9699942M007 (5 m) 9699942M006 (10 m) 9699942M005 (15 m) 9699942M004 (20 m)
Inlet Screen	
Inlet screen ISO 63	X3502-68001
Inlet screen CFF 4.5"	X3502-68000
Inlet screen, KF 40	9699309
Inlet screen CFF 2.75"	9699328
Cooling	
Metal water cooling kit	X3502-68002
Plastic water cooling kit	X3502-68003
Air cooling kit (0,5 m cable)	9699290
Air cooling kit extension cable (5 m)	9699940

Compression Ratio



Vibration isolator	1
Vibration isolator ISO 63	9699375
Vibration isolator CFF 4.5"	9699376
Venting	
Vent Valve N.O. 0.5 mm orifice (0.5 m cable)	9699844
Vent Valve extension cables	9699941 (5 m) 9699941M003 (10 m) 9699941M001 (15 m) 9699941M005 (20 m)
Vent Screw M5	X3502-68005
Vent Adapter kit M5-M8	X1699-64039
Purge	-
Purge Screw	X3502-68004
Purge valve 10 SCCM NW16KF - M12	9699239
Purge valve 10 SCCM ¼ Swagelok - M12	9699240
Purge valve 20 SCCM NW16KF - M12	9699241
Purge valve 20 SCCM ¼ Swagelok - M12	9699242
Purge valve 10 SCCM ¼ Swagelok - ¼ Swagelok	9699232
Purge valve 20 SCCM ¼ Swagelok - ¼ Swagelok	9699236
Mounting	
Onboard controller side mounting bracket	X3502-68006
CFF4.5 Mounting kit	X3502-68007
Metric screws kit	X3502-68008
American screws kit	X3502-68009
Active Gauges	
FRG 700 Full Range Gauge PVG 500 Pirani Vacuum Gauge PCG 750 Pirani Capacitance Gauge CDG-500 Capacitance Diaphragm Gauge	Ask Agilent for details

Pumping Speed





Data Sheet